Datasheet - BNS 260-02ZG-ST-L

Safety sensors / BNS 260









- Thermoplastic enclosure
- Small body
- Concealed mounting possible
- 26 mm x 36 mm x 13 mm
- · Long life
- · no mechanical wear
- Insensitive to transverse misalignment
- · Insensitive to soiling
- Connector M8 x 1, 4-pole

Ordering details

Product type description

Article number

EAN code

eCl@ss

BNS 260-02ZG-ST-L

101184381

4030661321806

27-27-24-02

Approval

Approval



Classification

Standards

B_{10d} Opener (NC)

- notice

Mission time

notice

EN ISO 13849-1

25.000.000

at max. 20% contact load

20 Years

$$MTTF_d = \frac{B_{10d}}{0.1 \times n_{op}}$$

$$n_{op} = \frac{d_{op} \times h_{op} \times 3600 \text{ s/h}}{t_{ovcle}}$$

Global Properties

Product name

BNS 260

Standards

Compliance with the Directives (Y/N) € €

Materials

- Material of the housings

Weight Coding available (Y/N)

Monitoring function of downstream devices (Y/N)

Prerequisite evaluation unit

Recommended safety-monitoring module

Recommended actuator

Mechanical data

IEC 60947-5-3, BG-GS-ET-14

Yes

Plastic, glass-fibre reinforced thermoplastic

15 g

Yes

No

BPS 260

Design of electrical connection

mechanical installation conditions

Active area

Ensured switch distance ON Sao Ensured switch distance OFF Sar

notice

Type of actuation

Direction of motion

restistance to shock

Resistance to vibration

Door hinge

Connector M8

quasi-flush

5 mm

15 mm

Axial misalignment

The safety sensor and the actuator tolerate a horizontal and vertical misalignment to each other. The possible misalignment depends on the distance of the active surfaces of the sensor and the actuator. The sensor

is active in the tolerance range.

Magnet

head-on with regard to the active surface

30 g / 11 ms

10 ... 55 Hz, Amplitude 1 mm

left

Ambient conditions

Ambient temperature

- Min. environmental temperature

- Max. environmental temperature

Storage and transport temperature

- Min. Storage and transport temperature

- Max. Storage and transport temperature

Protection class

-25 °C +70 °C

-25 °C

+70 °C IP67

Electrical data

Integrated Safety monitoring module available (Y/N)

Cross circuit/short circuit recognition possible (Y/N)

Voltage type

Switch frequency Switching voltage Switching current

Switching capacity

No

Yes

VDC

max. 5 Hz

max. 24 VDC

max. 10 mA

max. 240 mW

Outputs

Design of control output

Number of shutters

Number of openers

Design of output signal switching device

0 piece

2 piece

Electrical data - Safety outputs

Number of secure semi-conductor outputs 0 piece
Number of secure outputs with contact 2 piece

Electrical data - Diagnostic output

Number of semi-conductor outputs with signaling function 0 piece

Number of outputs with signaling function that already have a contact 0 piece

LED switching conditions display

LED switching conditions display (Y/N)

Yes

- The LED is illuminated when the guard is closed.

ATEX

Explosion protection categories for gases

Explosion protected category for dusts

None

Dimensions

Dimensions of the sensor

- Width of sensor
- Height of sensor
- Length of sensor
13 mm

notice

Contact symbols shown for the closed condition of the guard device.

The contact configuration for versions with or without LED is identical.

The number in brackets indicate the PIN number of the connector.

Contact S21-S22 und S11-S12 must be integrated in the safety circuit

Included in delivery

Actuators must be ordered separately.

Indication legend

Switch on/off diagram

The actuating graph also applies to the BPS 260-2, the actuator with 90° inverted actuation.

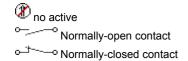
Diagram



Note Diagram

positive break NC contact

active



Ordering code

BNS 260-(1)(2)Z(3)-(4)-(5)

(1)

11 Normally open contact (NO) / 1 Opener (NC)

02 2 Opener (NC)

(2)

without Without Diagnostic output

/01 1 Opener (NC)

(3)

(5)

without without LED switching conditions display

G with LED switching conditions display

(4)

without Pre-wired cable

ST with connector

L Door hinge on left-hand side

R Door hinge on right-hand side

Documents

Operating instructions and Declaration of conformity (pt) 298 kB, 06.04.2016

Code: mrl_bns260_pt

Operating instructions and Declaration of conformity (cs) 326 kB, 24.02.2016

Code: mrl_bns260_cs

Operating instructions and Declaration of conformity (fr) 299 kB, 29.04.2016

Code: mrl_bns260_fr

Operating instructions and Declaration of conformity (de) 301 kB, 04.03.2016

Code: mrl_bns260_de

Operating instructions and Declaration of conformity (it) 293 kB, 06.04.2016

Code: mrl_bns260_it

Operating instructions and Declaration of conformity (nl) 269 kB, 05.04.2013

Code: mrl_bns260_nl

Operating instructions and Declaration of conformity (pl) 326 kB, 06.04.2016

Code: mrl_bns260_pl

Operating instructions and Declaration of conformity (sv) 283 kB, 17.06.2015

Code: mrl_bns260_sv

Operating instructions and Declaration of conformity (jp) 451 kB, 07.07.2016

Code: mrl_bns260_jp

Operating instructions and Declaration of conformity (en) 300 kB, 04.03.2016

Code: mrl_bns260_en

Operating instructions and Declaration of conformity (es) 290 kB, 09.03.2016

Code: mrl_bns260_es

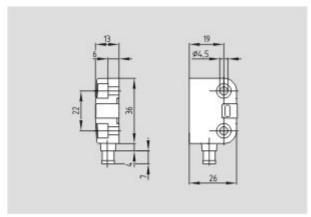
Operating instructions and Declaration of conformity (da) 286 kB, 24.09.2015

Code: mrl_bns260_da

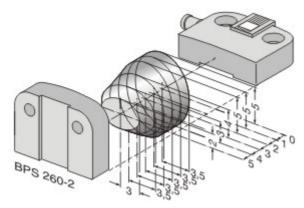
EAC certification (ru) 782 kB, 05.10.2015

Code: q_6044p17_ru

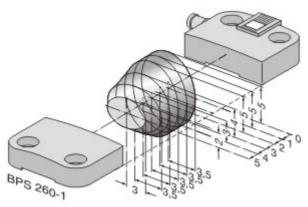
Images



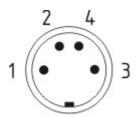
Dimensional drawing (basic component)



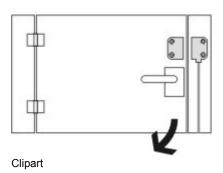
Characteristic curve



Characteristic curve



Contact arrangement



System components

Actuator



101184395 - BPS 260-1

· Actuator and sensor on a mounting level



101184396 - BPS 260-2

• Actuator 90 ° attached to the sensor

Accessories



101184643 - SPACER BNS 260

to mount the magnetic safety sensor and actuator on ferromagnetic material

Connector



101194060 - BNS-Y-02

- enables the interconnection and the connection of BNS safety sensors to a common safety monitoring module
- for BNS 33, BNS 36, BNS 260 (with 2 NC)

The data and values have been checked throroughly. Technical modifications and errors excepted. Generiert am 15.07.2016 - 22:10:43h Kasbase 3.2.4.F.64l