Datasheet - BNS 260-11Z-L

Safety sensors / BNS 260

X Preferred typ





(Minor differences between the printed image and the original product may exist!)

- Thermoplastic enclosure
- Small body
- · Concealed mounting possible
- 26 mm x 36 mm x 13 mm
- · Long life
- no mechanical wear
- Insensitive to transverse misalignment
- · Insensitive to soiling
- Pre-wired cable

Ordering details

Product type description

Article number

EAN code

eCl@ss

BNS 260-11Z-L

101184387

4030661321875

27-27-24-02

Approval

Approval



Classification

Standards

B_{10d} Opener/Normally open contact (NC/NO)

- notice

Mission time

notice

EN ISO 13849-1 25.000.000

at max. 20% contact load

20 Years

$$MTTF_d = \frac{B_{10d}}{0.1 \times n_{op}}$$

$$n_{op} = \frac{d_{op} \times h_{op} \times 3600 \text{ s/h}}{t_{ovels}}$$

Global Properties

Product name

Standards

Compliance with the Directives (Y/N) € €

BNS 260

IEC 60947-5-3, BG-GS-ET-14

Yes

Materials

- Material of the housings Plastic, glass-fibre reinforced thermoplastic

- Material of the cable mantle PVC
Weight 55 g
Coding available (Y/N) Yes

Coding available (Y/N)

Monitoring function of downstream devices (Y/N)

No

Prerequisite evaluation unit

Recommended safety-monitoring module

Recommended actuator BPS 260

Mechanical data

Design of electrical connection Cable

Cable length 1 m

Conductors 4 x 0,25 mm²

AWG-Number

mechanical installation conditions quasi-flush

Active area

Ensured switch distance ON Sao 5 mm
Ensured switch distance OFF Sar 15 mm

notice Axial misalignment

The safety sensor and the actuator tolerate a horizontal and vertical misalignment to each other. The possible misalignment depends on the distance of the active surfaces of the sensor and the actuator. The sensor

is active in the tolerance range.

Type of actuation Magnet

Direction of motion head-on with regard to the active surface

restistance to shock 30 g / 11 ms

Resistance to vibration 10 ... 55 Hz, Amplitude 1 mm

Door hinge left

Ambient conditions

Ambient temperature

Min. environmental temperature
 Max. environmental temperature
 +70 °C

Storage and transport temperature

Min. Storage and transport temperature
 Max. Storage and transport temperature
 Protection class

Electrical data

Integrated Safety monitoring module available (Y/N)

Cross circuit/short circuit recognition possible (Y/N)

Voltage type

VDC

Switch frequency

max. 5 Hz

Switching voltage

max. 75 VDC

Switching current

max. 400 mA

Switching capacity max. 10 VA

Outputs

Design of control output

Number of shutters 1 piece

Electrical data - Safety outputs

Number of secure semi-conductor outputs 0 piece Number of secure outputs with contact 2 piece

Electrical data - Diagnostic output

Number of semi-conductor outputs with signaling function 0 piece Number of outputs with signaling function that already have a contact 0 piece

LED switching conditions display

LED switching conditions display (Y/N)

No

ATEX

Explosion protection categories for gases Explosion protected category for dusts

None

None

Dimensions

Dimensions of the sensor

- Width of sensor 26 mm - Height of sensor 36 mm - Length of sensor 13 mm

notice

Contact symbols shown for the closed condition of the guard device.

The contact configuration for versions with or without LED is identical.

Contact S21-S22; S13-S14 must be integrated in the safety circuit

Included in delivery

Actuators must be ordered separately.

Indication legend

Switch on/off diagram

The actuating graph also applies to the BPS 260-2, the actuator with 90° inverted actuation.

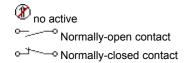
Diagram



Note Diagram

positive break NC contact

 $^{\scriptsize\textcircled{\scriptsize{1}}}_{\rm active}$



Ordering code

BNS 260-(1)(2)Z(3)-(4)-(5)

(1)

11 1 Normally open contact (NO) / 1 Opener (NC)

02 2 Opener (NC)

(2)

without without Diagnostic output

/01 1 Opener (NC)

(3)

without without LED switching conditions display G

with LED switching conditions display

(4)

without Pre-wired cable ST with connector

Door hinge on left-hand side R Door hinge on right-hand side

Documents

Operating instructions and Declaration of conformity (pt) 298 kB, 06.04.2016

Code: mrl_bns260_pt

Operating instructions and Declaration of conformity (cs) 326 kB, 24.02.2016

Code: mrl_bns260_cs

Operating instructions and Declaration of conformity (fr) 299 kB, 29.04.2016

Code: mrl_bns260_fr

Operating instructions and Declaration of conformity (de) 301 kB, 04.03.2016

Code: mrl_bns260_de

Operating instructions and Declaration of conformity (it) 293 kB, 06.04.2016

Code: mrl bns260 it

Operating instructions and Declaration of conformity (nl) 269 kB, 05.04.2013

Code: mrl_bns260_nl

Operating instructions and Declaration of conformity (pl) 326 kB, 06.04.2016

Code: mrl_bns260_pl

Operating instructions and Declaration of conformity (sv) 283 kB, 17.06.2015

Code: mrl_bns260_sv

Operating instructions and Declaration of conformity (jp) 451 kB, 07.07.2016

Code: mrl_bns260_jp

Operating instructions and Declaration of conformity (en) 300 kB, 04.03.2016

Code: mrl_bns260_en

Operating instructions and Declaration of conformity (es) 290 kB, 09.03.2016

Code: mrl_bns260_es

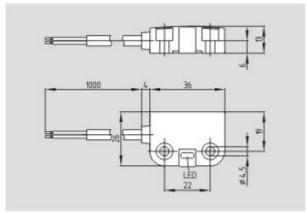
Operating instructions and Declaration of conformity (da) 286 kB, 24.09.2015

Code: mrl_bns260_da

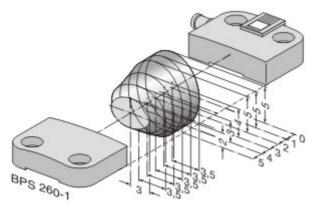
EAC certification (ru) 782 kB, 05.10.2015

Code: q_6044p17_ru

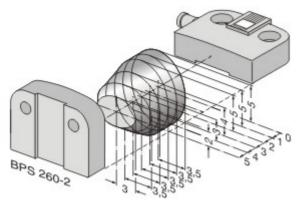
Images



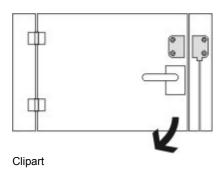
Dimensional drawing (basic component)



Characteristic curve



Characteristic curve



System components

Actuator



101184395 - BPS 260-1

· Actuator and sensor on a mounting level



101184396 - BPS 260-2

Actuator 90 ° attached to the sensor

Accessories



101184643 - SPACER BNS 260

to mount the magnetic safety sensor and actuator on ferromagnetic material

K.A. Schmersal GmbH & Co. KG, Möddinghofe 30, D-42279 Wuppertal The data and values have been checked throroughly. Technical modifications and errors excepted. Generiert am 18.07.2016 - 15:52:59h Kasbase 3.2.4.F.64I