









### **Model Number**

NRB20-L3-E2-IO-C-V1

## **Features**

- 20 mm flush
- Reduction factor = 1
- Magnetic field resistant
- **Weld Immune**
- IO-link interface for service and process data
- Switch point mode or window mode can be set
- Switching function, stability alarm and pulse extension can be set
- 4-way LED indicator
- **Quick mounting bracket**

## **Description**

Reduction factor 1 sensors reliably detect different metals with the same switch state. The integrated IO-Link interface enables clear identification of the sensor and diagnosis of the sensor condition. When using the sensor, parameters and operating modes can be optimally configured specifically for the intended application. In addition to setting the switching function and a pulse extension, the user can select either switch point mode or window mode in combination with a stability alarm. In switch point mode, the stability alarm signals the detection of an object in the area between the assured operating distance and operating distance  $\boldsymbol{s}_{n}.$  In window mode, it signals the detection of an object below the window between operating distance s<sub>n</sub> and the nearest operating distance. A stability alarm is displayed to the user via a flashing LED and process data.

# **Accessories**

## IO-Link-Master02-USB

IO-Link master, supply via USB port or separate power supply LED indicators, M12 plug for sensor connection

V1-G

Female connector, M12, 4-pin, field attachable V1-W

Female connector, M12, 4-pin, field attachable

V1-G-2M-PUR Female cordset, M12, 4-pin, PUR cable

V1-W-2M-PUR

Female cordset, M12, 4-pin, PUR cable

MHW 01

Modular mounting bracket

MH 02-L

Mounting aid

MH 04-2681F Mounting aid for VariKont, +U1+ and +U9\*

## **Technical Data**

#### **General specifications**

Switching function Normally open/closed (NO/NC) programmable Output type
Rated operating distance 20 mm (factory setting) Near operating distance 15 mm (can be activated by software) Installation flush DC

Output polarity Assured operating distance 0 ... 16.2 mm Reduction factor rAI Reduction factor r<sub>Cu</sub> Reduction factor r<sub>304</sub> Reduction factor r<sub>St37</sub>

Output type 3-wire Nominal ratings

Operating voltage  $\mathsf{U}_\mathsf{B}$ 10 ... 30 V DC Switching frequency 0 ... 440 Hz (switch point mode)

0 ... 10 Hz (window mode, switch point mode with stability alarm) Н Hysteresis tvp. 3 %

Reverse polarity protection reverse polarity protected Short-circuit protection pulsing Voltage drop  $U_d$ ≤ 0.5 V

0 ... 200 mA 0 ... 0.5 mA typ. 60 μA at 25 °C Operating current Off-state current No-load supply current ≤ 20 mA l٥

Time delay before availability ≤ 150 ms t<sub>v</sub> B 200 mT Constant magnetic field Alternating magnetic field В 200 mT LED, green Operating voltage indicator Status indicator LED, yellow

Functional safety related parameters

 $\mathsf{MTTF}_\mathsf{d}$ 701 a Mission Time (T<sub>M</sub>) 20 a Diagnostic Coverage (DC) 0%

Interface

Interface type IO-Link ( via C/Q = pin 4 ) COM 2 (38.4 kBaud) Transfer rate

IO-Link Revision 1.1 Min. cycle time 2.3 ms

Process data witdh Process data input (control system side): 2 Bit Process data output (control system side): none

SIO mode support

Device ID 0x201003 (2101251)

Compatible master port type Ambient conditions

-25 ... 70 °C (-13 ... 158 °F) -40 ... 85 °C (-40 ... 185 °F) Ambient temperature Storage temperature

Mechanical specifications

Connection type Connector plug M12 x 1, 4-pin GD-ZnAl4Cu1, coated Housing material mounting flange PA6-GF35 Sensing face PA 6 Grivory GVN-35H

IP67 Degree of protection 180 g

**Factory settings** 

Default setting operating mode = switch point mode with stability alarm

switching function = Normally open (NO)

switching distance = 20 mm

Compliance with standards and directives

Standard conformity

Standards EN 60947-5-2:2007 EN 60947-5-2/A1:2012

IEC 60947-5-2:2007 IEC 60947-5-2 AMD 1:2012

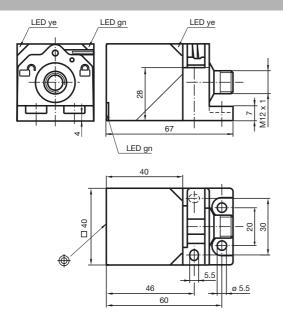
### Approvals and certificates

Protection class Rated insulation voltage 60 V 800 V Rated impulse withstand voltage U<sub>imi</sub>

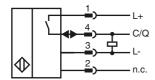
cULus Listed, General Purpose UL approval

Class 2 power source CCC approval CCC approval / marking not required for products rated ≤36 V

# **Dimensions**



# **Electrical Connection**



# Pinout



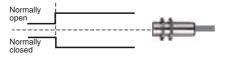
Wire colors in accordance with EN 60947-5-2

1	BN	(brown)
2	WH	(white)
3	BU	(blue)
4	BK	(black)

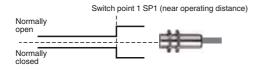
#### Switching output modes

# Switch point mode at rated operating distance $\boldsymbol{s}_{\boldsymbol{n}}$

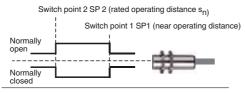
Switch point 2 SP 2 (rated operating distance s<sub>n)</sub>



#### Switch point mode with near operating distance

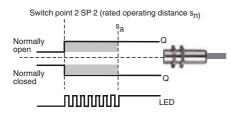


#### Window mode



### Stability alarm

Switch point mode with stability alarm (factory default)



Window mode with stability alarm

Switch point 2 SP 2 (rated operating distance  $s_{n}$ )

